
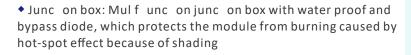
# High Efficiency, High Qaulity PV Module

182' CELL MONO 80Wp

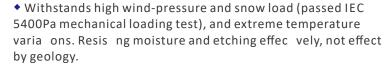


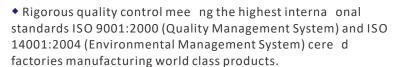


- Solar Cell: High efficiency crystalline solar cell. Even if under the weak light, the solar module can produce maximum power output.
- ◆ Tempered glass: An -reflec ng coa ng and high transmission rate glass increase the power output and mechanical strength of solar module.
- EVA and TPT: Using high quality EVA and TPT to prevent destroying and water.
- Al frame: Without screw, corner connec on. 6 holes on the frame can be installed easily.





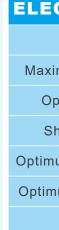




◆ 10-year product quality guarantee and 25-year power output transferable guarantee. Long life me: ≥25 years; Less power decrease.







SOLAR POWER SYSTEM SUPPLIER

ELECTRICAL PARAMETERS		
Model No.	BL-SP80M-B	
Maximum Power at STC (Pmax)	80 Wp	
Open Circuit Voltage (Voc)	19.12 V	
Short Circuit Current (Isc)	5.09 A	
Optimum Operating Voltage (Vmp)	16.53 V	
Optimum Operating Current (Imp)	4.84 A	
Module Efficiency	18.35 %	
Power Tolerance	0~+3%	
Operating Temperature	-40°C to +85°C	
Maximum System Voltage	700V DC	











MODEL: BL-SP80M-B (all in black with 10BB 182 cells)

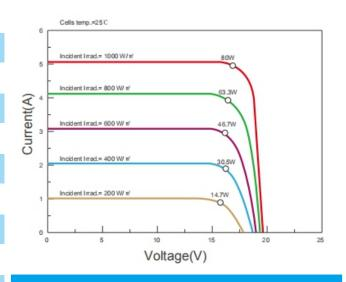
**SKANBAT** 

COMPLY WITH ISO9001:2008

## **MECHANICAL PARAMETERS**

Cell Type	Mono-crystalline silicon 182x72.80mm
No. of Cells and Connection	28 (4x7)
Dimensions of Module	570x765x30mm
Weight	4.67 kg
Area	0.436 m²
Cable & Connector Type	4.0mm <sup>2</sup> x500mm with MC4
Junction Box Type	IP 68 Pass TUV
Front Class	3.2mm tempered glass
Frame	Anodized Aluminium Alloy
Max.Series Fuse Rating	10 A
Surface Max.Load Capacity	2400-5400 Pa
Max. Hail Load	23m/s, 7.53g
Standard Test Condition	AM1.5 1000W/m² 25 ±2°C

# I-V CURVE



#### **PRODUCT GARANTEE**

Product Quality	10 years
Power Output	Not less than 90% in 10 years Not less than 80% in 25 years
Certiricate	ISO9001, IEC61215&61730, CE

### TEMPERATURE COEFFICIENTS

NOCT	45±2°C
Peak Power Tk(Wp)	-0.45 %/°C
Open Circuit Voltage Tk(Voc)	-0.34 %/°C
Short Circuit Current Tk(Isc)	0.05 %/°C

#### **PACKING AND LOADING**

Packing Way	Carton or Wooden box
Pallet Dimensions	815 x 1100 x 690mm
Weight & quantity per pallet	200KG & 36pcs

## **MECHANICAL DIMENSIONS**

